

SunText Review of Endocrine Care

ISSN: 2771-5469

Open Access
Case Report
Volume 2:1

Clinical Perspectives of Luseogliflozin and Vildagliptin/Metformin (EquMet) in Patients with Type 2 Diabetes (T2D) and Renal Stone

Bando M¹, Hayami E¹, Abe H¹, Little M¹, Taiji M¹, Nishitani N¹ and Bando H²

¹Bando Heart Clinic, Tokushima, Japan

*Corresponding author: Bando H, Tokushima University /Medical Research, Nakashowa 1-61, Tokushima 770-0943, Japan; E-mail: pianomed@bronze.ocn.ne.jp

Abstract

Received date: 23 June 2023; Accepted date: 30 June 2023; Published date: 03 July 2023

Citation: Bando M, Hayami E, Abe H, Little M, Taiji M, Nishitani N, et al (2023). Clinical Perspectives of Luseogliflozin and Vildagliptin/Metformin (Equmet) in Patients with Type 2 Diabetes (T2D) and Renal Stone. SunText Rev Endocrine Care 2(1): 112.

DOI: https://doi.org/10.51737/2771-5469.2023.012

Copyright: © 2023 Bando H, et al. This is an openaccess article distributed under the terms of the Creative Commons Attribution License, which permits unrestricted use, distribution, and reproduction in any medium, provided the original author and source are credited.

Case Presentation: This case is 71-year-old female with type 2 diabetes (T2D), dyslipidemia, obesity and fatty liver. She developed renal stone in 2016.

Results: During 2017-2018, HbA1c decreased to 6.5% by the administration of luseogliflozin and vildagliptin/metformin (EquMet). Related to her lifestyle situation, she cannot continue satisfactory nutritional treatment and exercise therapy.

Discussion: SGLT2-i would lead risk reduction of gout for T2D patients, and exert favorable effect in decreasing uric acid (UA). EquMet contributes improved glucose variability all day long. Elevated UA is associated with impaired beta cell function and insulin may act to decrease the excretion of UA.

Keywords: Atherosclerotic cardiovascular accident (ASCVD); Vildagliptin Efficacy in combination with metfoRmIn for early treatment of type 2 diabetes (VERIFY) vildagliptin/metformin (EquMet); Sodium-glucose co-transporter-2 inhibitor (SGLT2-i); Uric acid (UA)

Introduction

For decade, authors and co-researchers have continued clinical practice and research for Atherosclerotic cardiovascular disease (ASCVD). They include hypertension, type 2 diabetes (T2D), ischemic heart disease (IHD), chronic kidney disease (CKD) and other diseases [1]. In many patients with various medical problems, we have managed certain pharmacological treatments. From lifestyle point of view, nutritional treatment and exercise therapy would be necessary [2]. Consequently, Bando Heart Clinic has continued providing educational lifestyle modification for years. Among them, adequate amount of sodium would be recommended, which are effective for the control of blood pressure and ASCVD [3]. For prevention of ASCVD, predicting metabolic syndrome (MetS) has been crucial for identifying the risk degree for patients and giving preventive interventions [4]. On the other hand, T2D has been crucial medical and social problem across the world [5]. American Diabetes Association (ADA) has announced the latest guideline for T2D in Jan 2023

[6]. As to diet therapy for T2D and obesity, the recommended method has been changed from calorie restriction (CR) to low carbohydrate diet (LCD) [7]). Recent studies have revealed various evidence of predominance of LCD [8]). Furthermore, recent pharmacological development introduced novel oral hypoglycemic agents (OHAs) and useful combination of OHAs. Among them, the combined agent of vildagliptin/metformin (EquMet) showed clinical efficacy and evidence from large studies of vildagliptin and metformin versus sequential metformin monotherapy in newly diagnosed type 2 diabetes (VERIFY) [8]. This intensified prescription has brought paradigm shift in the diabetic therapy across the world, which has been from ADA and European Association for the Study of Diabetes (EASD) [9]. Authors and co-researchers have continued clinical practice and research for various ASCVD, in which T2D patients on EquMet were followed up 6 years [10]. In addition, another case on EquMet was analyzed in detail by high-technique radiological method of Curved Planar Reconstruction (CPR) [11]. Recently, we have experienced an impressive case who was treated by

²Tokushima University / Medical Research, Tokushima, Japan

EquMet associated with several problems. Their general situation and related perspectives are described in this article.

Case Presentation

Medical History

The case is 71-year-old female patient with T2D and dyslipidemia for years. About 16 years ago, she was pointed out to have T2D, dyslipidemia, fatty liver, and obesity. She had been on OHAs for years, and HbA1c was around 7.8%. In 2016, she developed right back pain and hematuria, and then was diagnosed as right renal stone. The problem of urinary stone was excreted as itself after that. During 2017-2018, HbA1c decreased to 6.5% by the administration of luseogliflozin and EquMet. However, she complained of discomfort in the inguinal region. It was probably because of SGLT2-i intake every day. Then, the intake of luseogliflozin was decreased for every other day. After that, HbA1c value was elevated to some degree (Figure 1).

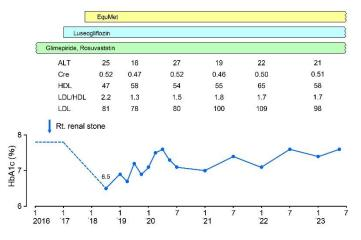


Figure 1: Clinical course of the case with HbA1c, laboratory data and treatment.

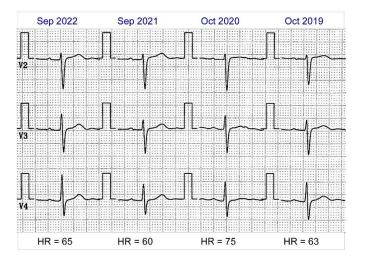


Figure 2: Consecutive ECG findings for 4 years.

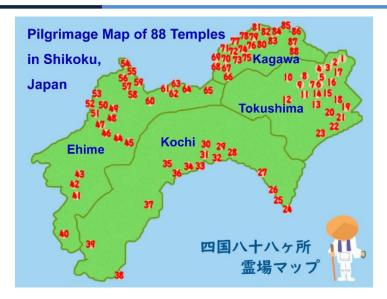


Figure 3: Pilgrimage map of 88 temples in Shikoku Island, Japan.

Physical examination

Her physical examination in July 2019 showed in the following: Consciousness and conversation were normal. Vitals of BP, pulse, respiration and SpO2 99% were in the normal range. Her head, neck, lung and heart showed negative. Abdomen showed a little distended and soft with unremarkable findings. Neurological examination was intact. Her physique showed height 151 cm, weight 65 kg, BMI 28.5 kg/m², and fat ratio of the body 35.7% by the analysis of the apparatus InBody.

Several examinations

Laboratory exams in July 2019 were as follows: TP 7.0 g/dL, T-Bil 0.5 mg/dL, AST 14 U/L, ALT 18 U/L, LDH 169 U/L, GGT 12 U/L, CPK 87 U/L, Uric acid 2.8 mg/dL, BUN 16 mg/dL, Cre 0.47 mg/dL, eGFR 98.4 mL/min/1.73m², Na 141 mEq/L, Cl 104 mEq/L, K 4.2 mEq/L, HDL 58 mg/dL, LDL 78 mg/dL, TG 106 mg/dL, T-Cho 151 mg/dL, LDL/HDL ratio 1.3, glucose 67 mg/dl, WBC 6000/ μ L, RBC 4.80 x 106 / μ L, Hb 14.7 g/dL, Ht 45.8 %, MCV 95.4 fL (80-98), MCH 30.6 pg (27-33), MCHC 32.1 g/dL (31-36), Plt 23.2x 104 / μ L.

As physiological exams in 2019, chest X-P was negative and electrocardiogram (ECG) showed normal axis, pulse 63 /min, ordinary sinus rhythm (OSR), and no remarkable ST-T changes. Regarding annual check of ECG, the results during 2019-2022 are shown in Figure 2. For latest 4 years, she did not develop unremarkable cardiovascular complaints, symptoms or signs.

The examination of carotid echocardiogram was performed in 2019. As a result, no plaque was found and no significant change was observed as a whole. The value of intima media thickness (IMT) was 0.78 mm and 0.70 mm in right and left carotid artery, respectively.



Clinical course

This case has continued various behaviors and trials for diabetic treatments. They include three categories as nutritional, exercise and medicine during 2020-2023. Regarding diet therapy, she likes to eat rice, fruits, cakes, beer and so on. Then, our nutritionists always give lectures for adequate diet therapy. As to exercise therapy, she states that she always takes a walk around the house. Actually, her diet and exercise treatments seemed to be unsatisfactory.

One impressive episode for exercise therapy was observed. Japan has 4 main islands, which are Hokkaido, Honshu, Shikoku and Kyushu. The word "Shi+koku" means four + country, state, or prefecture. Tokushima is one of these 4 prefectures (Figure 3). Shikoku has pilgrim journey course visiting 88 consecutive temples, which takes 40 days for walking for 1400km. The important points would be that i) walking for long distance, ii) staying at cheap pilgrim lodgings, iii) interacting with other pilgrims for deep communication, and iv) thinking about our whole lives and relationship of other people with appreciation. She attended the pilgrim journey, but it was incomplete. The reason was that she moved by car and stayed high-class hotel with comfortable travel.

Concerning pharmacotherapy, she continued rosuvastatin as antihypercholesterolemia, and EquMet, Luseogliflozin and glimepiride for OHAs. Her body weight has been almost stable for years. Several biomarkers for liver, renal, lipid and diabetes were followed up for 5 years, and these data were almost stable (Figure 1).

Ethical standards

This case report is complied with the ethic guideline in Declaration of Helsinki. Furthermore, some commentaries are based on the regulation for adequate personal information. These principles would be observed in the ethical rule as to clinical practice and research. As related, some medical problems of human are present. The certain guideline has been from Japanese government, which are Ministry of Education, Culture, Sports, Science Technology and Ministry of Health, Labor and Welfare. The authors and collaborators have established ethical committee regarding this case. It was present in Bando Heart Clinic, Tokushima city, Japan. The committee has included the hospital director, physician, nurse, pharmacist, nutritionist, laboratory specialist and legal professional. We have discussed in satisfactory manner concerning current protocol and have agreed for the protocol. The informed consent was taken from the case by the written document.

Discussion

This case is 71-year-old female patient with T2D and other problems. Some medical problems include i) relationship among renal stone, diabetes and medication of OHA and sodium glucose cotransporter 2inhibitor (SGLT2-i), ii) incomplete diet therapy and iii) inadequate exercise therapy. From these points of view, some perspectives are described in this order.

First, this case has history of renal stone, and medication of EquMet and SGLT2-i in 2017. The HbA1c decreased to 6.5% in 2018. This effect may be by both agents. During 2018-2023, several biomarkers showed almost stable. From her clinical course, the relationship of renal stone and SGLT2-i will be discussed. The close relationship exists among gout, diabetes, insulin resistance, cardiometabolic risk and kidney disease [12]. From recent study, SGLT2-i can contribute risk reduction of gout for T2D patients. SGLT2-i is known to exert favorable efficacy in decreasing uric acid (UA) level. For its mechanism, SGLT2-i increases glucose excretion in urine, associated with probably transport 9 (GLUT9)-mediated glucose reabsorption in the collecting duct [13]. It will result in elevated UA excretion that is in exchange for the reabsorption of glucose. Elevated UA is associated with impaired beta cell function and insulin acts to decrease the excretion of UA [14]. Furthermore, elevated UA is observed with higher risk of hypertension, CVD, CKD and Metabolic syndrome (Met-S). Thus, clinical effect of SGLT2-i would be investigated for the relationship of CV events, glucose and UA levels.

Several reports are found for the relationship between SGLT2-i and risk of gout for T2D. When analyzing seven adequate papers, 34% reduction risk was found for developing gout for T2D patients [15]. In order to assess the relationship of SGLT2-i and gout, nationwide health registry was used for 3 years. From the data of 42 thousand person-years follow-up, SGLT2-i vs GLP1-RA users showed 4.1 vs 7.0 events per 1000 person years. It shows hazard ratio (HR) of 0.58 [16]. Using US National administrative data, association between SGLT2-i and gout incidence was studied for T2D. Totally 714 cases were analyzed for with/without SGLT2-i administration [17]. As a result, 38% reduction was observed between them. Consequently, SLGT2 inhibitors may show beneficial efficacy for T2D patients at gout risk.

Furthermore, this case was provided EquMet that is combined agent for vildagliptin and metformin. It shows beneficial glucose-lowering effect all day long [18], and international evidence was shown from Vildagliptin Efficacy in combination with metfoRmIn For earlY treatment of type 2 diabetes (VERIFY) studies [8].

Second, this patient has been advised many times by a registered dietitian in out clinic. The concept of the fundamental diet would



SUNTEXT REVIEWS

be on daily 1600 kcal, less than 6g/day of salt, 65g/day of protein, 30g of fat and composition (P/S ratio 1.5) [19]. One of the reasons why the long-term guidance could not produce results is that the patient liked fruits and sweets, often snacked between meals, and inevitably ate relatively large amounts of sugar. CR has historically been the standard way for guidance on diabetes. Bernstein and others, however, have been known broadly, and LCD has been recognized more. Recent data have been found from the Japan Multi-Institutional Collaborative Cohort (J-MICC) Study, and more detailed data are expected in the future [20]. Regarding diet therapy for T2D, systematic review was

performed for carbohydrate-later meal pattern (CLMP) and meal sequence [21]. It included 230 cases from 8 trials. Detail review did not show significant difference for blood glucose, HbA1c, GLP-1 and insulin levels. However, eating fast habit may lead elevated risk for diabetes and obesity. The latest study is to investigate meal sequence and eating speed for 18 healthy cases [22]. The method included three patterns, which are slow or fast eating, carbohydrate first or vegetable first, test meal or vegetables. Consequently, eating vegetable first brought suppressed post-prandial glucose elevation and insulin secretion. Third, adequate exercise therapy for diabetes has been in discussion for actual medical practice. For comparative study of aerobic and anaerobic activities, T2D patients were investigated [23]. After exercise for 30 minutes, aerobic exercise brought glucose reduction to 9.4 mmol/L after 120 minutes. In contrast, anaerobic exercise brought no changed glucose as 12.6 mmol/L. Thus, post-prandial glucose decrease can be expected by aerobic

This case states that she has daily habit of going out for walk 2-3 times a week for 20-30 minutes. However, this exercise level is not enough, and then clinical efficacy cannot be expected. On the other hand, walking for several hours in the picnic or visiting several temples for pilgrim for weeks can contribute much for aerobic exercise. Furthermore, Tokushima has world-known international Awa-dance Festival in August 12-15 every year [24]. All dancers from amateur to professional team and from elementary school children to elderly or patients with dementia can have continuous dance for some hours [25]. Such exercise can contribute much for health and fun, without giving much loading to each person.

Some limitation may be present in this report. The case showed HbA1c reduction by OHAs, which was at least in part by EquMet, SGLT2-i or other factors. She cannot continue effective nutritional treatment or exercise therapy that are related with adequate lifestyle. Further educational advice by medical staff would be expected and continuous follow-up will be required.

In summary, current article is the presentation of 71-year-old case with T2D. She presented several clinical problems, where our medical staff will manage adequately for her improving lifestyle. General description and various perspectives will hopefully become useful reference for future diabetic practice.

Conflict of Interest

The authors declare no conflict of interest.

Funding

There was no funding received for this paper.

References

- 1. Bando M, Fujiwara I, Imamura Y, Takeuchi Y, Hayami E, Bando H, et al. Lifestyle habits adjustment for hypertension and discontinuation of antihypertensive agents. J Hypertens (Los Angel). 2018; 7: 248.
- 2. Whelton PK, Carey RM, Mancia G, Kreutz R, Bundy JD, Williams B. Harmonization of the American College of Cardiology/American Heart Association and European Society of Cardiology/European Society of Hypertension Blood Pressure/Hypertension Guidelines: Comparisons, Reflections, and Recommendations. J Am Coll Cardiol. 2022; 80: 1192-1201.
- Bando M. Medical Book: Blood Pressure Can Be Lowered, Antihypertensive Drugs Can Be Stopped - Cardiovascular Surgeon's Hypertension Management Techniques. Wani Books, 2013. Tokyo, Japan.
- Salim AA, Kawasoe S, Kubozono T, Ojima S, Kawabata T, Hashiguchi H, et al. Development of predictive equation and score for 5-year metabolic syndrome incidence in Japanese adults. PLoS One. 2023; 18: e0284139.
- Alharbi S, Alhofaian A, Alaamri MM. Illness Perception and Medication Adherence among Adult Patients with Type 2 Diabetes Mellitus: A Scoping Review. Clin Pract. 2023; 13: 71-83.
- ElSayed NA, Aleppo G, Aroda VR, Bannuru RR, Brown FM, Bruemmer D, et al. 1. Improving Care and Promoting Health in Populations: Standards of Care in Diabetes-2023. Diabetes Care. 2023; 46: S10-S18.
- Pavlidou E, Papadopoulou SK, Fasoulas A, Mantzorou M, Giaginis C. Clinical Evidence of Low-Carbohydrate Diets against Obesity and Diabetes Mellitus. Metabolites. 2023; 13: 240.
- Matthews DR, Paldánius PM, Proot P, Chiang Y, Stumvoll M, Del Prato S; VERIFY study group. Glycaemic durability of an early combination therapy with vildagliptin and metformin versus sequential metformin monotherapy in newly diagnosed type 2 diabetes (VERIFY): a 5-year, multicentre, randomised, double-blind trial. Lancet. 2019; 394: 1519-1529.
- 9. Ji L, Chan JCN, Yu M, Yoon KH, Kim SG, Choi SH, et al. Early combination versus initial metformin monotherapy in the management of newly diagnosed type 2 diabetes: An East Asian perspective. Diabetes Obes Metab. 2021; 23: 3-17.
- 10. Bando H, Yamashita H, Kato Y, Kawata T, Kato Y, Kanagawa H. Seasonal Variation of Glucose Variability in Rather Elderly Patients with Type 2 Diabetes (T2D) Treated by Vildagliptin and Metformin (EquMet). Asp Biomed Clin Case Rep. 2022; 5: 146-51.
- 11. Ogura K, Bando H, Kato Y, Yamashita Hand Kato Y. A Case of Intraductal Papillary Mucinous Neoplasm (IPMN) Analyzed by



SUNTEXT REVIEWS

- Curved Planar Reconstruction (CPR) With Treatment of Twymeeg and Equmet for Type 2 Diabetes (T2D). Int J Case Rep Clin Image. 2023; 5: 197.
- 12. Somagutta MKR, Luvsannyam E, Jain M, Cuddapah GV, Pelluru S, Mustafa N, et al. Sodium glucose co-transport 2 inhibitors for gout treatment. Discoveries (Craiova). 2022; 10: e152.
- Dong M, Chen H, Wen S, Yuan Y, Yang L, Xu D, Zhou L. The Mechanism of Sodium-Glucose Cotransporter-2 Inhibitors in Reducing Uric Acid in Type 2 Diabetes Mellitus. Diabetes Metab Syndr Obes. 2023; 16: 437-445.
- 14. Hu Y, Liu J, Li H, Zhu H, Liu L, Yuan Y, et al. The association between elevated serum uric acid levels and islet β -cell function indexes in newly diagnosed type 2 diabetes mellitus: a cross-sectional study. PeerJ. 2018; 6: e4515.
- Lai SW, Hwang BF, Kuo YH, Liu CS, Liao KF. Sodium-glucose cotransporter-2 inhibitors use and the risk of gout: a systematic review and meta-analysis. Front Endocrinol (Lausanne). 2023; 14: 1158153.
- Lund LC, Højlund M, Henriksen DP, Hallas J, Kristensen KB. Sodium-glucose cotransporter-2 inhibitors and the risk of gout: A Danish population based cohort study and symmetry analysis. Pharmacoepidemiol Drug Saf. 2021; 30: 1391-1395.
- 17. Wood DT, Waterbury NV, Lund BC. Sodium glucose cotransporter 2 inhibitors and gout risk: a sequence symmetry analysis. Clin Rheumatol. 2023.
- Marfella R, Barbieri M, Grella R, Rizzo MR, Nicoletti GF, Paolisso G. Effects of vildagliptin twice daily vs. sitagliptin once daily on 24-hour acute glucose fluctuations. J Diabetes Complications. 2010; 24: 79-83.
- Scott G, Awika JM. Effect of protein-starch interactions on starch retrogradation and implications for food product quality. Compr Rev Food Sci Food Saf. 2023; 22: 2081-2111.
- Tamura T, Wakai K, Kato Y, Tamada Y, Kubo Y, Okada R, et al. Dietary carbohydrate and fat intakes and risk of mortality in the Japanese population: the Japan Multi-Institutional Collaborative Cohort Study. J Nutr. 2023; 72198-72196.
- 21. Okami Y, Tsunoda H, Watanabe J, Kataoka Y. Efficacy of a meal sequence in patients with type 2 diabetes: a systematic review and meta-analysis. BMJ Open Diabetes Res Care. 2022; 10: e002534.
- 22. Imai S, Kajiyama S, Kitta K, Miyawaki T, Matsumoto S, Ozasa N, et al. Eating Vegetables First Regardless of Eating Speed Has a Significant Reducing Effect on Postprandial Blood Glucose and Insulin in Young Healthy Women: Randomized Controlled Cross-Over Study. Nutrients. 2023; 15: 1174.
- 23. Schwaab B, Kafsack F, Markmann E, Schütt M. Effects of aerobic and anaerobic exercise on glucose tolerance in patients with coronary heart disease and type 2 diabetes mellitus. Cardiovasc Endocrinol Metab. 2020; 9: 3-8.
- Nakao S, Takata S, Komatsu K, Tanaka T, Tamura E, Kashihara M, et al. Three dimensional motion analyses for rehabilitation version of Awa Odori exercise and the expectancy of physical effects. J Med Invest. 2011; 58: 259-263.
- 25. Sakurai H, Hanyu H. Frailty and sarcopenia in patients with dementia. Jap Soc Vasc Cognit Impairment. 2020; 6: 4-11.